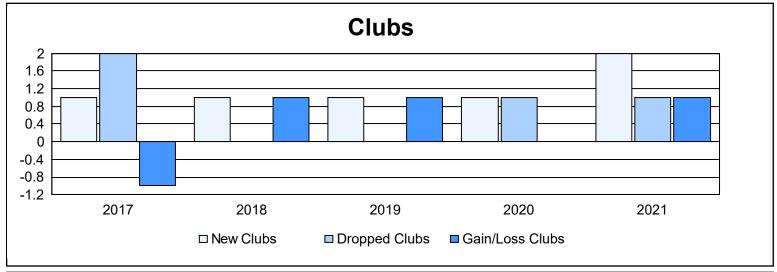
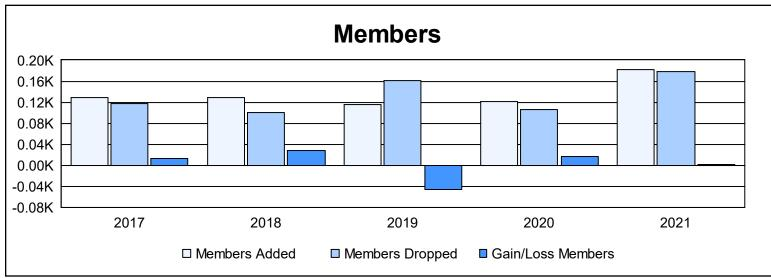
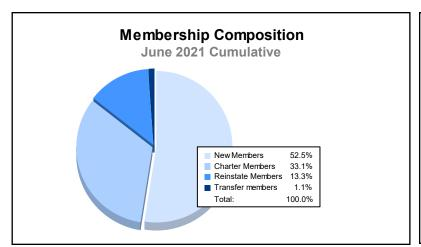
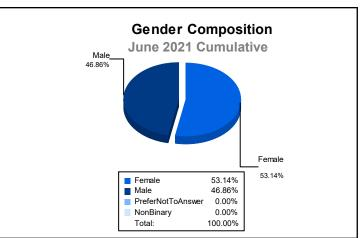
District 118 E As of June 2021 Cumulative

Year	New Clubs	Dropped Clubs	Gain/ Loss Clubs	New Members	Charter Members	Reinstate Members	Transfer Members	Total Member Added	Total Members Dropped	Gain/ Loss Members
2016-2017	1	2	-1	91	31	0	7	129	117	12
2017-2018	1	0	1	92	31	0	5	128	100	28
2018-2019	1	0	1	79	28	3	5	115	161	-46
2019-2020	1	1	0	81	30	4	6	121	105	16
2020-2021	2	1	1	95	60	24	2	181	179	2
Average	1	1	0	88	36	6	5	135	132	2









MBR0065 Page 2 of 2 8/17/2021 9:41:22AM